

# **DATASHEET**

# Technical Data Sheet 0805 Package Infrared LED HIR17-21C/L289/TR8

#### **Features**

- High reliability
- Small double-end package
- Peak wavelength p=850nm
- Package in 8mm tape on 7" diameter reel
- Low forward voltage
- Pb free
- The product itself will remain within RoHS compliant version.

## **Descriptions**

- HIR17-21C/L289/TR8 is an infrared emitting diode in miniature SMD package which is molded in a water clear plastic with flat top view lens.
- The device is spectrally matched with silicon photodiode and phototransistor.

### **Applications**

- PCB mounted infrared sensor
- Infrared remote control units with high power requirement
- Smoke detector
- Infrared applied system

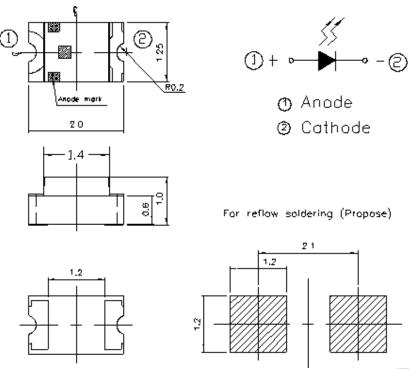
### **Device Selection Guide**

| I ED Catagony | Chip               | Dod Gala    |  |
|---------------|--------------------|-------------|--|
| LED Category. | Material Resin Col |             |  |
| HIR           | GaAlAs             | Water Clear |  |





### **Package Dimensions**



**Note:** The tolerances unless mentioned is ±0.1mm, Unit:mm

# **Absolute Maximum Ratings (Ta=25 )**

| Parameter                      | Symbol           | Rating            | Unit |
|--------------------------------|------------------|-------------------|------|
| Continuous Forward Current     | $I_{\mathrm{F}}$ | 65                | mA   |
| Peak Forward Current *1        | $I_{FP}$         | 1.0               | A    |
| Reverse Voltage                | $V_R$            | 5                 | V    |
| Operating Temperature          | $T_{opr}$        | -40 ~ +85         |      |
| Storage Temperature            | $T_{stg}$        | -40 <b>~</b> +100 |      |
| Soldering Temperature *2       | $T_{sol}$        | 260               |      |
| Power Dissipation at(or below) | $P_d$            | 130               | mW   |
| 25 Free Air Temperature        |                  |                   |      |

**Notes:** \*1: $I_{FP}$  Conditions--Pulse Width 100  $\mu$  s and Duty 1%.

\*2:Soldering time 5 seconds.

2

<u>www.everlight.com</u>

Copyright © 2013, Everlight All Rights Reserved. Release Date : 2013.5.7. Issue No: DIR-0000080

Rev:2

Revision : 2 Release Date:2013-05-16 09:26:49.0

LifecyclePhase: Approved Expired Period: Forever



# **Electro-Optical Characteristics (Ta=25)**

| Parameter          | Symbol           | Condition                                               | Min. | Тур. | Max. | Unit  |
|--------------------|------------------|---------------------------------------------------------|------|------|------|-------|
| Radiant Intensity  | Ie               | I <sub>F</sub> =20mA                                    | 1.60 | 2.10 |      | mW/sr |
| Peak Wavelength    | p                | I <sub>F</sub> =20mA                                    |      | 850  |      | nm    |
| Spectral Bandwidth |                  | I <sub>F</sub> =20mA                                    |      | 30   |      | nm    |
| Forward Voltage    | $V_{\mathrm{F}}$ | I <sub>F</sub> =20mA                                    | 1.20 | 1.40 | 1.70 | ***   |
|                    |                  | $I_F\!\!=\!\!100mA$ Pulse Width $100~\mu$ s ,Duty $1\%$ | 1.40 | 1.60 | 2.20 | V     |
| Reverse Current    | $I_R$            | $V_R=5V$                                                |      |      | 10   | μA    |
| View Angle         | 2 1/2            | I <sub>F</sub> =20mA                                    |      | 120  |      | deg   |

#### Rank

Condition:  $I_F=20mA$ 

Unit: mW/sr

| Bin Number | A    | В    | C    | D    |
|------------|------|------|------|------|
| Min        | 1.60 | 1.96 | 2.35 | 2.74 |
| Max        | 2.04 | 2.45 | 2.85 | 3.20 |

Copyright © 2013, Everlight All Rights Reserved. Release Date : 2013.5.7. Issue No: DIR-0000080

Rev:2

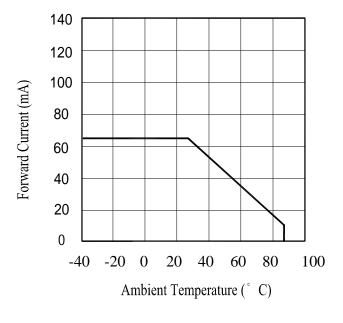
Revision : 2 Release Date:2013-05-16 09:26:49.0

LifecyclePhase: Approved Expired Period: Forever

### **Typical Electro-Optical Characteristics Curves**

Fig.1 Forward Current vs.

Ambient Temperature



00 \_\_\_\_\_0

Fig.2 Spectral Distribution

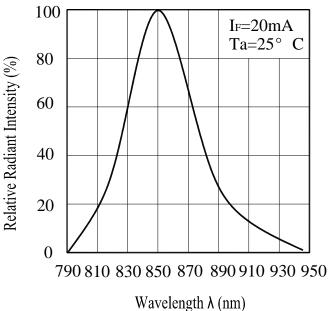


Fig. 4 Famusard Co

Fig.3 Peak Emission Wavelength
Ambient Temperature

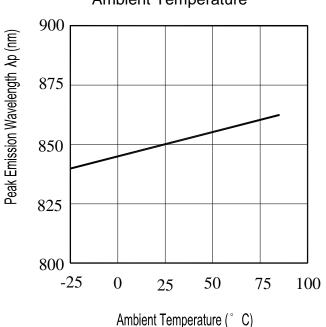
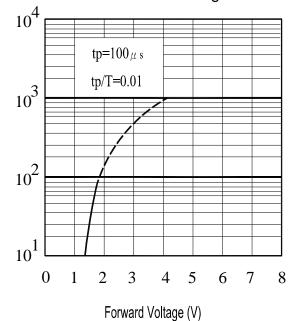


Fig.4 Forward Current vs. Forward Voltage



**Expired Period: Forever** 

4

Copyright © 2013, Everlight All Rights Reserved. Release Date : 2013.5.7. Issue No: DIR-0000080

www.everlight.com

Rev:2

Revision : 2 Release Date:2013-05-16 09:26:49.0

Forward Current IF (mA)

LifecyclePhase: Approved



# **Typical Electro-Optical Characteristics Curves**

Fig.5 Relative Intensity vs.

**Forward Current** 

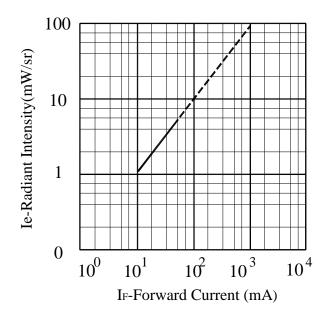
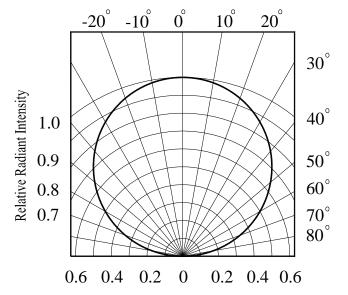


Fig.6 Relative Radiant Intensity vs. Angular Displacement





5

: 2

**Revision** 

www.everlight.com

 $Copyright @ 2013, Everlight All \ Rights \ Reserved. \ Release \ Date: 2013.5.7. \quad Issue \ No: \ DIR-0000080$ 

Rev:2

Release Date:2013-05-16 09:26:49.0

LifecyclePhase: Expired Period: Forever Expired Period: Forever

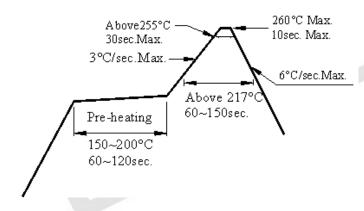


#### **Precautions For Use**

1. Over-current-proof

Customer must apply resistors for protection, otherwise slight voltage shift will cause big current change (Burn out will happen).

- 2. Storage
  - 2.1 Do not open moisture proof bag before the products are ready to use.
  - 2.2 Before opening the package, the LEDs should be kept at 30 or less and 90%RH or less.
  - 2.3 After opening the package: The LED's floor life is 168 hour under 30 or less and 60% RH or less. If unused LEDs remain, it should be stored in moisture proof packages.
  - 2.4 If the moisture absorbent material (silica gel) has faded away or the LEDs have exceeded the storage time, baking treatment should be performed using the following conditions. Baking treatment: 60±5 for 24 hours.
- 3. Soldering Condition
- 3.1 Pb-free solder temperature profile



- 3.2 Reflow soldering should not be done more than two times.
- 3.3 When soldering, do not put stress on the LEDs during heating.
- 3.4 After soldering, do not warp the circuit board.

6 Copyright © 2013, Everlight All Rights Reserved. Release Date : 2013.5.7. Issue No: DIR-0000080

Release Date: 2013-05-16 09:26:49.0 **Revision** : 2

**Expired Period: Forever** LifecyclePhase:

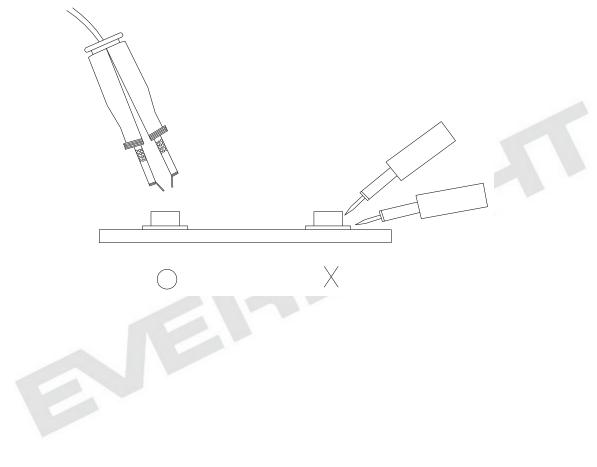


#### 4. Soldering Iron

Each terminal is to go to the tip of soldering iron temperature less than 350 for 3 seconds within once in less than the soldering iron capacity 25W. Leave two seconds and more intervals, and do soldering of each terminal. Be careful because the damage of the product is often started at the time of the hand solder.

#### 5.Repairing

Repair should not be done after the LEDs have been soldered. When repairing is unavoidable, a double-head soldering iron should be used (as below figure). It should be confirmed beforehand whether the characteristics of the LEDs will or will not be damaged by repairing.



7

www.everlight.com

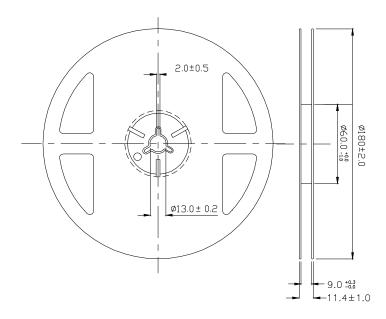
 $Copyright @ 2013, Everlight All \ Rights \ Reserved. \ Release \ Date: 2013.5.7. \quad Issue \ No: \ DIR-0000080$ 

Rev:2

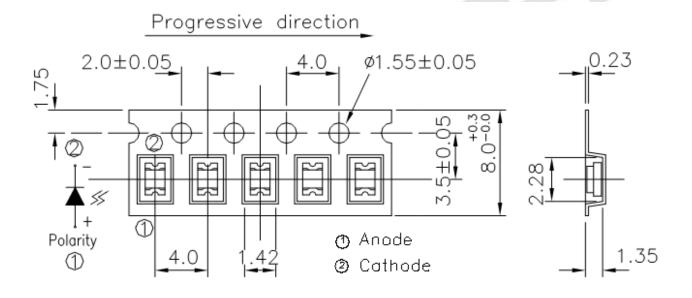
Release Date:2013-05-16 09:26:49.0

**Expired Period: Forever** 

### **Package Dimensions**



# **Taping Dimensions**



#### **Unit:mm**

8 Copyright © 2013, Everlight All Rights Reserved. Release Date : 2013.5.7. Issue No: DIR-0000080

Rev:2

Revision : 2 Release Date:2013-05-16 09:26:49.0

LifecyclePhase: Approved Expired Period: Forever



#### **Packing Quantity Specification**

- 1.3000Pcs/1Volume, 1Volume/1Bag
- 2.1Bag/1Box, 10Boxes/1Carton

### **Label Form Specification**



CPN: Customer's Production Number

P/N : Production Number QTY: Packing Quantity

CAT: Ranks

HUE: Peak Wavelength

**REF:** Reference

LOT No: Lot Number

#### **Notes**

- 1. Above specification may be changed without notice. EVERLIGHT will reserve authority on material change for above specification.
- 2. When using this product, please observe the absolute maximum ratings and the instructions for using outlined in these specification sheets. EVERLIGHT assumes no responsibility for any damage resulting from use of the product which does not comply with the absolute maximum ratings and the instructions included in these specification sheets.
- These specification sheets include materials protected under copyright of EVERLIGHT
  corporation. Please don't reproduce or cause anyone to reproduce them without EVERLIGHT's
  consent.

EVERLIGHT ELECTRONICS CO., LTD.

Office: No 25, Lane 76, Sec 3, Chung Yang Rd, Tucheng, Taipei 236, Taiwan, R.O.C Tel: 886-2-2267-2000, 2267-9936

Fax: 886-2267-6244, 2267-6189, 2267-6306

http://www.everlight.com

9

080

Release Date: 2013-05-16 09:26:49.0

Rev:2

Copyright © 2013, Everlight All Rights Reserved. Release Date : 2013.5.7. Issue No: DIR-0000080

Rev:2

**Expired Period: Forever**